2022 EADA Survey

## 2022 EADA Survey

Institution: (155414)

User ID: E1554141

## **Screening Questions**

Please answer these questions carefully as your responses will determine which subsequent data entry screens are appropriate for your institution.

#### 1. How will you report Operating (Game-day) Expenses?

By Team O Per Participant

#### 2. Select the type of varsity sports teams at your institution.



Coed Teams

#### 3. Do any of your teams have assistant coaches?

۲	Yes	
	$\checkmark$	Men's Teams
	$\checkmark$	Women's Teams
		Coed Teams
0	No	

- If you save the data on this screen, then return to the screen to make changes, note the following:
- 1) If you select an additional type of team remember to include associated data for that type of team on subsequent screens;
- If you delete a type of team but have already entered associated data on other screens, all associated data for that type of team will be deleted from subsequent

screens. However, because the survey system has to recalculate the totals, you must re-save every screen.

## Sports Selection - Men's, Women's and Coed Teams

Select the varsity sports teams at your institution.

Sport	Men's	Women's	Coed	Sport	Men's	Women's	Coed
Archery				Badminton			
Baseball	$\checkmark$			Basketball	$\checkmark$	$\checkmark$	
Beach Volleyball				Bowling			
Cross Country				Diving			
Equestrian				Fencing			
Field Hockey				Football	$\checkmark$		
Golf	$\checkmark$	$\checkmark$		Gymnastics			
Ice Hockey				Lacrosse			
Rifle				Rodeo			
Rowing				Sailing			
Skiing				Soccer	$\checkmark$	$\checkmark$	
Softball		$\checkmark$		Squash			
Swimming				Swimming and Diving (combined)			
Synchronized Swimming				Table Tennis			
Team Handball				Tennis	$\checkmark$	$\checkmark$	

10/17/22, 9:51 AM		2	022 EADA Si	urvey	
Track and Field (Indoor)		Track and Field (Outdoor)			
Track and Field and Cross Country (combined)		Volleyball	~	~	
Water Polo		Weight Lifting			
Wrestling		Other Varsity Sports (Specify sports in the caveat box.)*			

#### **Caveat (Specify Other Varsity Sports):**

\*Use the caveat to list the "Other Varsity Sports" if you checked the box above. You should only include intercollegiate varsity sports in your EADA disclosures. \*The caveat on this screen is for internal use and does not appear on the EADA Dissemination Website (public site). If you want information to appear on the public site, enter it on the Athletic Participation screen.

The institution has cheer and dance as coed sports. Participation and expenses reflected in this report are for the competitive teams only. The institution has women's flag football as a women's varsity sport.

- If you save the data on this screen, then return to the screen to make changes, note the following:
- 1) If you select an additional team remember to include associated data for that sport on subsequent screens;
- 2) If you delete a sport but have already entered associated data on other screens, all associated data for that sport will be deleted from subsequent screens. However, because the survey system has to recalculate the totals, you must re-save every screen.

## Athletics Participation - Men's, Women's and Coed Teams

Enter the number of participants as of the day of the first scheduled contest.

10/17/22, 9:51 AM	2022 EA	2022 EADA Survey			
Varsity Teams	Men's Teams	Women's Teams			
Baseball	69				
Basketball	42	31			
Bowling	11	9			
Football	129				
Golf	15	9			
Soccer	29	45			
Softball		29			
Tennis	13	13			
Track and Field and Cross Country (combined)	59	43			
Track and Field (Indoor)	23	16			
Track and Field (Outdoor)	25	19			
Cross Country	11	8			
Volleyball	12	27			
Other Sports		17			
Total Participants Men's and Women's Teams	379	223			

**Coed Teams** 

10/17/22, 9:51 AM 2022 EADA Survey Varsity Teams # Men **# Women Other Sports** 4 31 **Total Participants Coed Teams** 4 31 **Grand Total Participants** Men Women **Grand Total Participants** 383 254 **Unduplicated Count of Participants** 349 230 (This is a head count. If an individual participates on more than one team, count that individual only once on this line.)

#### Caveat:

(For each men's or women's team that includes opposite sex participants, specify the number of male and the number of female students on that team in this caveat box. This does not apply for coed teams. Additionally, provide any other clarifying information here.)

Cheer - 3 men, 21 women Dance - 1 men, 10 women

If you save the data on this screen, then return to the screen to make changes, please note you must re-save every screen because the survey system has to recalculate the totals.

## Head Coaches - Men's Teams

For each men's team, indicate whether the head coach is male or female, was assigned to the team on a full-time or part-time basis, and whether the coach was employed by the institution on a full-time basis or on a part-time or volunteer basis, by entering a 1 in the appropriate field.

The Swimming and Diving (combined) fields allow up to 2 head coaches. The Track and Field and Cross Country (combined) fields allow up to 3.

Male Head Coaches

**Female Head Coaches** 

#### 2022 EADA Survey

Varsity Teams	Assigned Assigned Full- Part- to Team to Team Time Time on a on a InstitutionInstitution Full- Part- EmployeeEmployee Time Time or Basis Basis Volunteer	Assigned Assigned Full- Part- to Team to Team Time Time on a on a InstitutionInstitution Full- Part- EmployeeEmployee Time Time or Basis Basis Volunteer	Total Head Coaches
Baseball			1
Basketball			1
Bowling			1
Football			1
Golf			1
Soccer			1
Tennis			1
Track and Field and Cross Country (combined)			1
Volleyball			1
Coaching Position Totals	5 3 8 0	0 1 1 0	9

CAVEAT

Our institution sponsors two reportable coed sports (competitive cheer and competitive dance). The operating figures include only those for competitive expenses. Other expenses (sideline cheer and dance at games) included in non-allocated expenses. KWU's "other" female sport,

▼

## Head Coaches - Women's Teams

For each women's team, indicate whether the head coach is male or female, was assigned to the team on a full-time or part-time basis, and whether the coach was employed by the institution on a full-time basis or on a part-time or volunteer basis, by entering a 1 in the appropriate field.

The Swimming and Diving (combined) fields allow up to 2 head coaches. The Track and Field and Cross Country (combined) fields allow up to 3.

	Male Head Coaches	Female Head Coaches				
Varsity Teams	Assigned Assigned Full- Part- to Team to Team Time Time on a on a InstitutionInstitution Full- Part- EmployeeEmployee Time Time or Basis Basis Volunteer	Assigned Assigned Full- Part- to Team to Team Time Time on a on a InstitutionInstitution Full- Part- EmployeeEmployee Time Time or Basis Basis Volunteer	Total Head Coaches			
Basketball			1			
Bowling			1			
Golf			1			
Soccer			1			
Softball			1			
Tennis			1			
Track and Field and Cross Country (combined)			1			
Volleyball			1			
Other Sports			1			

)/17/22, 9:51 AM					2022 EAD	A Survey			
Coaching Position Totals	3	4	7	0	1	1	2	0	9

#### CAVEAT

## Head Coaches - Coed Teams

For each coed team, indicate whether the head coach is male or female, was assigned to the team on a full-time or part-time basis, and whether the coach was employed by the institution on a full-time basis or on a part-time or volunteer basis, by entering a 1 in the appropriate field.

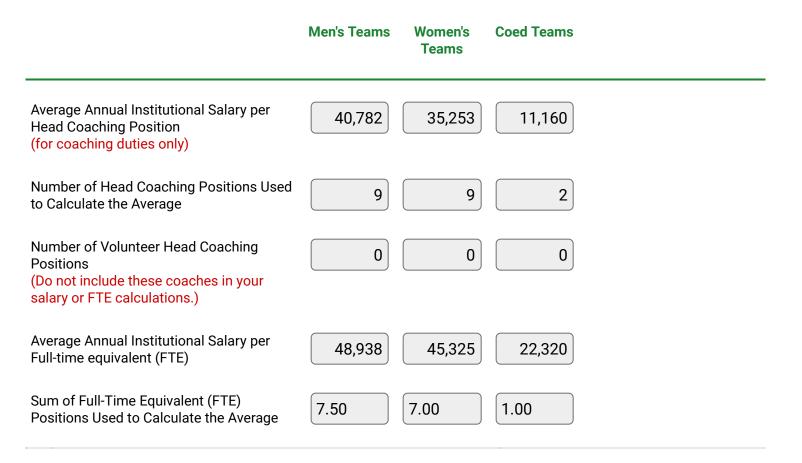
The Swimming and Diving (combined) fields allow up to 2 head coaches. The Track and Field and Cross Country (combined) fields allow up to 3.

	Male Head Coaches	Female Head Coaches	
Varsity Teams	Assigned Assigned Full- Part- to Team to Team Time Time on a on a InstitutionInstitution Full- Part- EmployeeEmployee Time Time or Basis Basis Volunteer	Full- Part- EmployeeEmployee Time Time or	Total Head Coaches
Other Sports			2
Coaching Position Totals	0 1 0 1	0 1 0 1	2
CAVEAT			

## Head Coaches' Salaries - Men's, Women's and Coed Teams

Enter only salaries and bonuses that your institution pays head coaches as compensation for coaching. Do not include benefits on this screen. Do not include volunteer coaches in calculating the average salary and the Full-Time Equivalent (FTE) Total.

For help calculating the FTE total click on the Instructions link on this screen.



CAVEAT



## **Assistant Coaches - Men's Teams**

For each men's team, indicate whether the assistant coach is male or female, was assigned to the team on a full-time or part-time basis, and whether the coach was employed by the institution on a full-time basis or on a part-time or volunteer basis, by entering a 1 in the appropriate field.

#### Male Assistant Coaches Female Assistant Coaches

Varsity Teams	Assigned Assigned Full- Part- to Team to Team Time Time on a on a InstitutionInstitution Full- Part- EmployeeEmployee Time Time or Basis Basis Volunteer	Assigned Assigned Full- Part- to Team to Team Time Time on a on a InstitutionInstitution Full- Part- EmployeeEmployee Time Time or Basis Basis Volunteer	Total Assistant Coaches
Baseball	1 3 2 2		4
Basketball	0 3 0 3		3
Bowling	0 1 0 1		1
Football	2 7 3 6	0 1 0 1	10
Golf	0 1 0 1		1
Soccer	0 1 0 1		1
Tennis	0 1 0 1		1
Track and Field and Cross Country (combined)	0 1 1 0	0 1 1 0	2
Volleyball			0
Coaching Position Totals	3 18 6 15	0 2 1 1	23

CAVEAT

Our institution sponsors two reportable coed sports (competitive cheer	
and competitive dance). The operating figures include only those for	
competitive expenses. Other expenses (sideline cheer and dance at	
games) included in non-allocated expenses. KWU's "other" female sport,	•

## **Assistant Coaches - Women's Teams**

For each women's team, indicate whether the assistant coach is male or female, was assigned to the team on a full-time or part-time basis, and whether the coach was employed by the institution on a full-time basis or on a part-time or volunteer basis, by entering a 1 in the appropriate field.

	Male Assistant Coaches	Female Assistant Coaches	
Varsity Teams	Assigned Assigned Full- Part- to Team to Team Time Time on a on a InstitutionInstitution Full- Part- EmployeeEmployee Time Time or Basis Basis Volunteer	Assigned Assigned Full- Part- to Team to Team Time Time on a on a InstitutionInstitution Full- Part- EmployeeEmployee Time Time or Basis Basis Volunteer	Total Assistant Coaches
Basketball		0 2 1 1	2
Bowling	0 1 0 1		1
Golf	0 1 0 1		1
Soccer	0 1 0 1	0 1 0 1	2
Softball		0 2 0 2	2
Tennis	0 1 0 1		1
Track and Field and Cross Country (combined)	0 1 1 0	0 1 1 0	2

10/17/22, 9:51 AM		2022 EADA Survey	
Volleyball		0 3 1 2	3
Other Sports	0 1 0 1	0 1 0 1	2
Coaching Position Totals	0 6 1 5	0 10 3 7	16

CAVEAT

Institution sponsors women's flag football as a varsity sport.	

## **Assistant Coaches' Salaries - Men's and Women's Teams**

Enter only salaries and bonuses that your institution pays assistant coaches as compensation for coaching. Do not include benefits on this screen. Do not include volunteer coaches in calculating the average salary and the Full-Time Equivalent (FTE) Total.

For help calculating the FTE total click on the Instructions link on this screen.

	Men's Teams	Women's Teams	
Average Annual Institutional Salary per Assistant Coaching Position (for coaching duties only)	10,080	7,119	
Number of Assistant Coaching Positions Used to Calculate the Average	23	16	
Number of Volunteer Assistant Coaching Positions (Do not include these coaches in your salary or FTE calculations.)	0	0	
Average Annual Institutional Salary per Full-time equivalent (FTE)	17,497	15,711	
Sum of Full-Time Equivalent (FTE) Positions Used to Calculate the Average	13.25	7.25	

## Athletically Related Student Aid - Men's, Women's and Coed Teams

Athletically related student aid is any scholarship, grant, or other form of financial assistance, offered by an institution, the terms of which require the recipient to participate in a program of intercollegiate athletics at the institution. Other student aid, of which a student-athlete simply happens to be the recipient, is not athletically related student aid. If you do not have any aid to report, enter a 0.

	Men's Teams	Women's Teams	Coed Teams	Total	
Amount of Aid	3,129,303	1,806,863	343,810	5,279,976	
Ratio (percent)	59	34	7	100%	
CAVEAT					
Coed teams are c	heer and dance.				

## **Recruiting Expenses - Men's, Women's and Coed Teams**

Recruiting expenses are all expenses an institution incurs attributable to recruiting activities. This includes, but is not limited to, expenses for lodging, meals, telephone use, and transportation (including vehicles used for recruiting purposes) for both recruits and personnel engaged in recruiting, and other expenses for official and unofficial visits, and all other expenses related to recruiting. If you do not have any recruiting expenses to report, enter a 0.

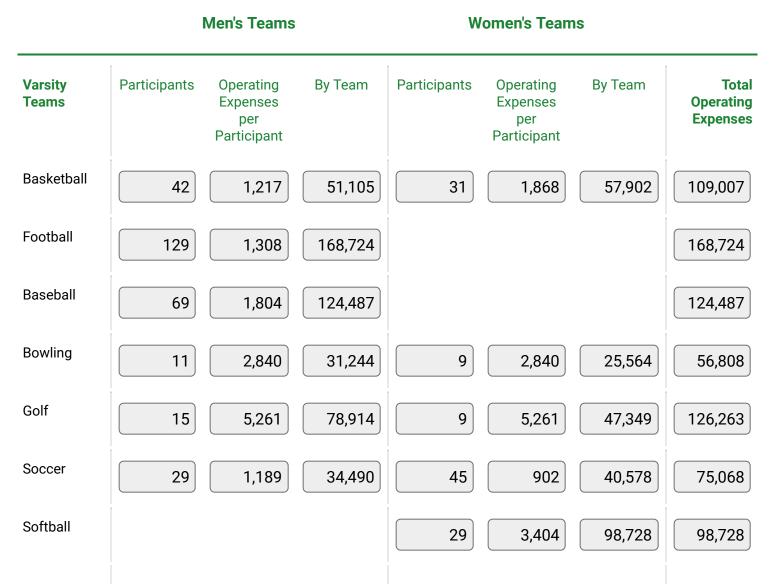
	Men's Teams	Women's Teams	Coed Teams	Total
Total	70,578	31,646	2,083	104,307

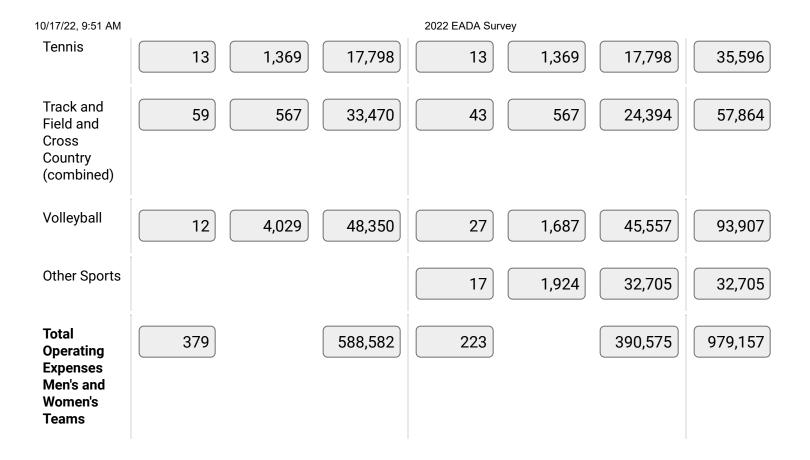
Our institution sponsors two reportable coed sports (competitive cheer and competitive dance). The operating figures include only those for competitive expenses. Other expenses (sideline cheer and dance at games) included in non-allocated expenses. KWU's "other" female sport, listed as "other sport" is women's flag football.

# Operating (Game-Day) Expenses - Men's, Women's and Coed Teams by Team

Operating expenses are all expenses an institution incurs attributable to home, away, and neutral-site intercollegiate athletic contests (commonly known as "game-day expenses"), for (A) Lodging, meals, transportation, uniforms, and equipment for coaches, team members, support staff (including, but not limited to team managers and trainers), and others; and (B) Officials.

For a sport with a men's team and a women's team that have a combined budget, click here for special instructions. Report actual numbers, not budgeted or estimated numbers. Please do not round beyond the next dollar.





#### **Coed Teams**

		Men			Women		
Varsity Teams	Participants	Operating Expenses per Participant	By Team	Participants	Operating Expenses per Participant	By Team	Total Operating Expenses
Other Sports	4	932	3,729	31	932	28,901	32,630
Total Operating Expenses of Coed Teams	4		3,729	31		28,901	32,630

#### **Grand Total Operating Expenses**

Grand Total Operating Expenses	383	592,311	254	419,476 1,0	011,787
--------------------------------------	-----	---------	-----	-------------	---------

University participates in competitive cheer (coed), competitive dance (coed) and women's flag football (female).

Note: This screen is for game-day expenses only.

## Total Expenses - Men's, Women's and Coed Teams

Enter all expenses attributable to intercollegiate athletic activities. This includes appearance guarantees and options, athletically related student aid, contract services, equipment, fundraising activities, operating expenses, promotional activities, recruiting expenses, salaries and benefits, supplies, travel, and any other expenses attributable to intercollegiate athletic activities.

Report actual numbers, not budgeted or estimated numbers. Please do not round beyond the next dollar.

Varsity Teams	Men's Teams	Women's Teams	Total
Basketball	619,509	517,308	1,136,817
Football	1,565,398		1,565,398
Baseball	959,790		959,790
Bowling	133,393	119,013	252,406
Golf	240,761	176,510	417,271
Soccer	336,085	448,317	784,402
Softball		369,302	369,302
Tennis	194,825	173,414	368,239
Track and Field and Cross Country (combined)	244,010	256,276	500,286

10/17/22, 9:51 AM	2022 EADA Survey
Volleyball	235,245 429,384 664,629
Other Sports	252,238 252,238
Total Expenses of all Sports, Except Football and Basketball,Combined (Men's and Women's Teams)	2,344,109 2,224,454 4,568,563
Total Expenses Men's and Women's Teams	4,529,016 2,741,762 7,270,778

#### **Coed Teams**

Varsity Teams	Amount Allocated to Men	Amount Allocated to Women	Total
Other Sports	47,108	365,083	412,191
Total Expenses Coed Teams	47,108	365,083	412,191
Grand Total Expenses			
Total Expenses Men's, Women's and Coed Teams	4,576,124	3,106,845	7,682,969
Not Allocated by Gender/Sport (Expenses not attributable to a particular sport or sports)			768,897
Grand Total Expenses			8,451,866

#### CAVEAT

Our institution sponsors two reportable coed sports (competitive cheer and competitive dance). The operating figures include only those for competitive expenses. Other expenses (sideline cheer and dance at games) included in non-allocated expenses. KWU's "other" female sport, listed as "other sport" is women's flag football.

## Total Revenues - Men's, Women's and Coed Teams

Your total revenues must cover your total expenses.

Enter all revenues attributable to intercollegiate athletic activities. This includes revenues from appearance guarantees and options, an athletic conference, tournament or bowl games, concessions, contributions from alumni and others, institutional support, program advertising and sales, radio and television, royalties, signage and other sponsorships, sport camps, state or other government support, student activity fees, ticket and luxury box sales, and any other revenues attributable to intercollegiate athletic activities.

Report actual numbers, not budgeted or estimated numbers. Please do not round beyond the next dollar.

Varsity Team	Men's Teams	Women's Teams	Total
Basketball	619,509	517,308	1,136,817
Football	1,565,398		1,565,398
Baseball	959,790		959,790
Bowling	133,393	119,013	252,406
Golf	240,761	176,510	417,271
Soccer	336,085	448,317	784,402
Softball		369,302	369,302
Tennis	194,825	173,414	368,239
Track and Field and Cross Country (combined)	244,010	256,276	500,286
Volleyball	235,245	429,384	664,629
Other Sports		252,238	252,238
Total Revenues of all Sports, Except Football and Basketball,Combined (Men's and Women's Teams)	2,344,109	2,224,454	4,568,563

https://surveys.ope.ed.gov/athletics/#/read-only-survey/155414/all?authToken=eyJhbGciOiJIUzI1NiIsInR5cCl6lkpXVCJ9.eyJ1bmlxdWVfbmFtZSl6lk... 18/21

**Total Revenues Men's and Women's Teams** 

2022 EADA Survey

4,529,016 2,741,762 7,270,778

#### **Coed Teams**

Varsity Team	Amount Allocated to Men	Amount Allocated to Women	Total
Other Sports	47,108	365,083	412,191
Total Revenues Coed Teams	47,108	365,083	412,191
Grand Total Revenues			
Total Revenues Men's, Women's and Coed Teams	4,576,124	3,106,845	7,682,969
Not Allocated by Gender/Sport (Revenues not attributable to a particular sport or sports)			768,897
Grand Total Revenues for all Teams (includes by team and not allocated by gender/sport)			8,451,866

CAVEAT

Our institution sponsors two reportable coed sports (competitive cheer and competitive dance). The operating figures include only those for competitive expenses. Other expenses (sideline cheer and dance at games) included in non-allocated expenses. KWU's "other" female sport, listed as "other sport" is women's flag football.

## Summary - Men's, Women's and Coed Teams

Your Grand Total Revenues must be equal to or greater than your Grand Total Expenses or you will not be able to lock your survey.

Men's Teams Women's Teams Coed Teams Total

10/17/2	22, 9:51 AM		2022 EADA Survey		
1	Total of Head Coaches' Salaries	367,038	317,277	22,320	706,635
2	<u>Total of Assistant Coaches'</u> <u>Salaries</u>	231,840	113,904	0	345,744
3	<u>Total Salaries (Lines 1+2)</u>	598,878	431,181	22,320	1,052,379
4	Athletically Related Student Aid	29,303	1 06,863	33,810	5,279,976
5	Recruiting Expenses	70,578	31,646	2,083	104,307
6	<u>Operating (Game-Day) Expenses</u>	588,582	390,575	32,630	1,011,787
7	<u>Summary of Subset Expenses</u> <u>(Lines 3+4+5+6)</u>	4,387,341	2,660,265	400,843	7,448,449
8	Total Expenses for Teams	4,529,016	2,741,762	412,191	7,682,969
9	<u>Total Expenses for Teams Minus</u> <u>Subset Expenses (Line 8 – Line</u> <u>7)</u>	141,675	81,497	11,348	234,520
10	Not Allocated Expenses				768,897
11	<u>Grand Total Expenses (Lines</u> <u>8+10)</u>				8,451,866
12	Total Revenues for Teams	4,529,016	2,741,762	412,191	7,682,969
13	Not Allocated Revenues				768,897
14	<u>Grand Total Revenues (Lines</u> <u>12+13)</u>				8,451,866
15	<u>Total Revenues for Teams minus</u> <u>Total Expenses for Teams (Line</u> <u>12-Line 8)</u>	0	0	0	0

#### 16 <u>Grand Total Revenues Minus</u> <u>Grand Total Expenses (Line 14-</u> <u>Line 11)</u>

To return to a data entry screen, click on the link in the Navigation Menu. To proceed to the Supplemental Information screen, click on the link in the Navigation Menu or click on the "Next" button on this screen.

## Supplemental Information (optional)

This screen may be used to help the reader better understand the data you have provided, or to help a prospective student-athlete make an informed choice of an athletics program.

This information will be viewable on the EADA public website. Please do not include the names of individuals or write messages to the help desk. To explain specific data entered on a previous screen, please use the caveat box on that screen.

Our institution sponsors two reportable coed sports (competitive cheer and competitive dance). The operating figures include only those for competitive expenses. Other expenses (sideline cheer and dance at games) included in non-allocated expenses. KWU's "other" female sport,